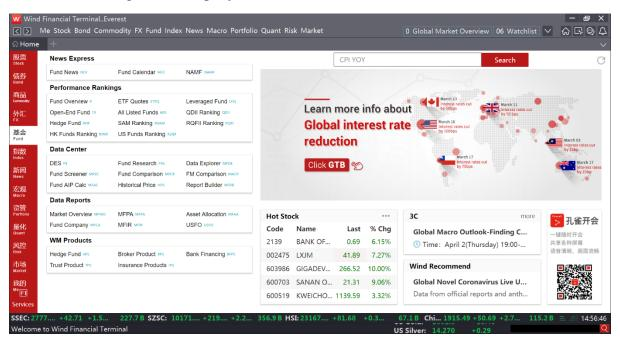
Key Features of Wind Financial Terminal – Funds

The Wind Financial Terminal provides investment professionals with the data and insights they need to understand China's complex capital markets and economy. The terminal integrates the most comprehensive and accurate market data, fundamental data, research, news, and analytics tools across all asset classes in China.

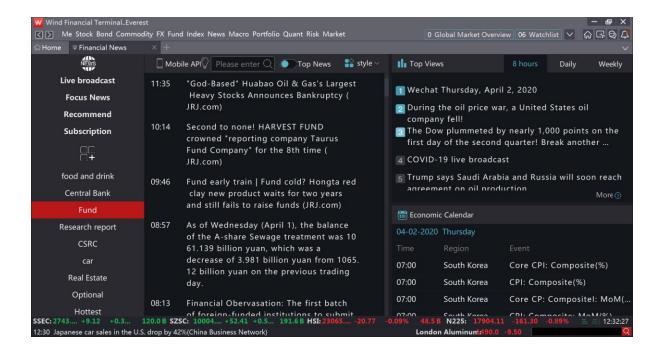
Funds:

This is the homepage for functions related to funds. We provide data on news, quotations, building a customised list of funds and indicators for analyst, peer comparisons and statistical reports collated from various sources to help you understand the AUMs and characteristics of a fund/ fund management company.



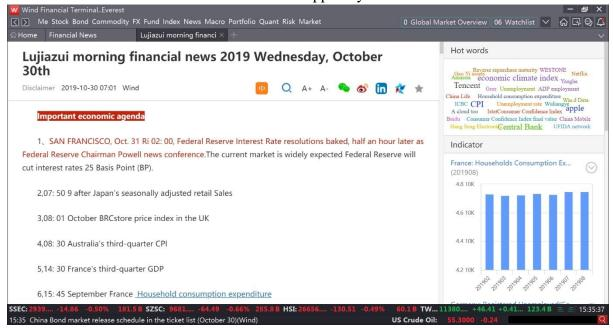
Fund News:

Wind delivers the most updated and comprehensive financial news from more than 20,000 sources daily. The keywords search function can improve your work efficiency. You can customise the securities folder to help you monitor your own portfolio in a timely manner. All news is classified by sectors and markets such as stocks, bonds, futures and macro; besides that, we also classify them into positive and negative news. Below is a screenshot on fund-related news.



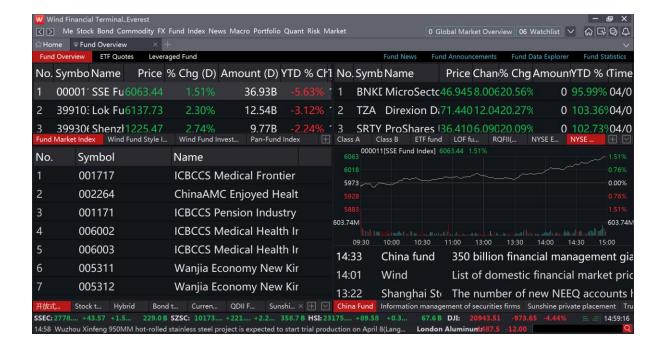
Daily briefing:

Wind summarizes important events in mainland China and overseas, you can get all briefing news from the Wind Terminal and our mobile app daily.



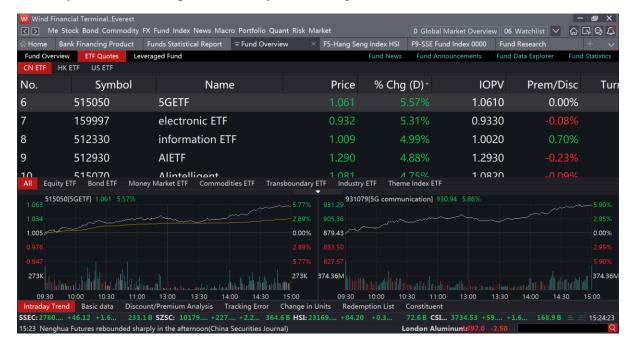
Fund Overview:

This function provides an overview of the fund market. It is separated into 5 screens – fund index, composition of the index, ETF funds (RQFII ETFs, NYSE ETFs, NYSE ARCA ETFs, etc.), selected fund price chart, as well as news and announcements of the funds.



ETF Quotations Overview:

This part is categorised according to Chinese ETF, Hong Kong ETFs and US ETFs. The top screen contains type of ETFs (e.g. Equity ETF, Bond ETF, Hybrid ETF, Commodities ETF, Money Market ETF, etc) while the bottom screen provides some analysis of the funds (intraday trend, discount/premium analysis, tracking error, etc).



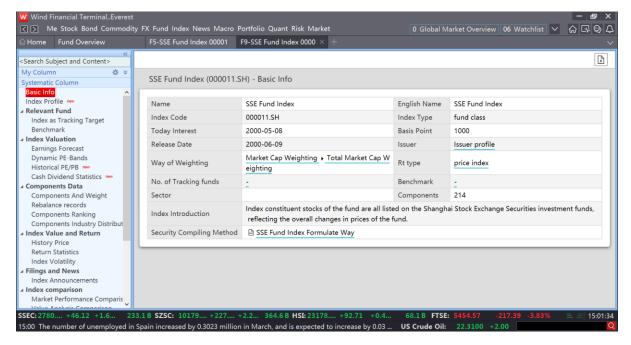
Fund Quotations (F5):

Double-click onto any fund on the Fund Overview page/ type in the ticker or name of the fund that you are interested in at the bottom right search bar/ press F5 to access the quotations page. Functions within F5 includes both technical and fundamental analysis. It contains intraday, candlestick and TICK charts, and supports drawing of trend lines.



Fund Description (F9):

Press F9 on the keyboard/click onto the DES button on the top right of the F5 page to view the detailed data of a fund. Data included basic information of the fund, its related products, performance, performance analysis, fund size, filings and news, financial data, etc.

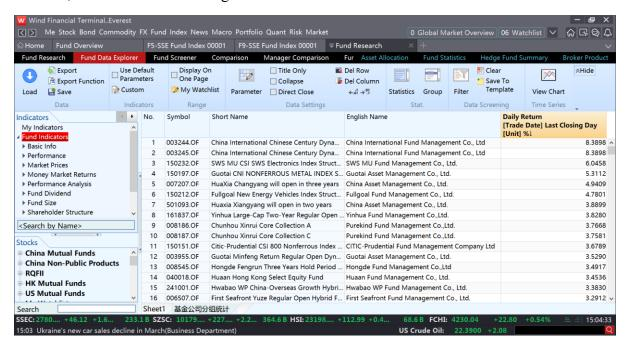


Fund Data Explorer (MFDE):

MDFE allows you to create a customised template for a chosen range of funds/ fund management companies. Steps are as follows:

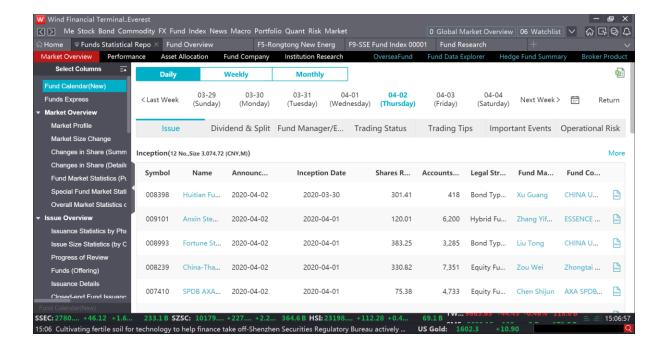
- 1. Select the range of funds through the bottom left tab, double-click on the classification to add it into the list.
- 2. Select the indicators for analysis on the top left tab, double-click to select.
- 3. Go to the top left corner of the tool bar, click on "Load" to view the data.

The template created can be saved on the terminal and exported to Excel. When export with function, data can be edited using Wind's Excel add-in.



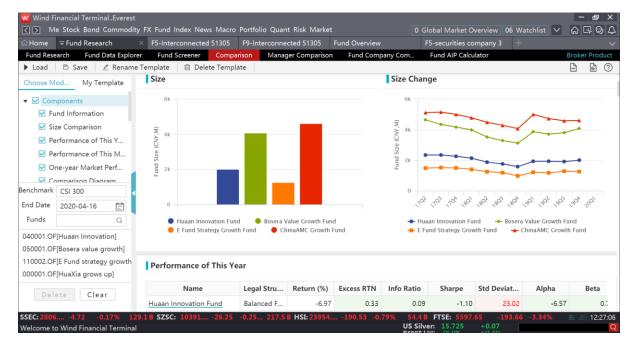
Fund Data Reports:

Wind collates a range of statistical reports from market overview, performance, asset allocation, fund company and institutional research. Reports can be customised by filtering or changing the parameters on the top and left side of the screen. Some reports provide charts for visualisation and can be exported into Excel for further analysis as well.



Fund Comparison:

This function provides a comparison of the funds through various indicators. Select the funds that you are interested in from the tab on the left. Indicators available include fund information, size, performance, return, correlation, asset allocation, shareholder structure, sector breakdown, etc. Other than comparison of funds, Wind also includes manager comparison and fund company comparison.



Wind Economic Database: China Macro, China Sector and Global data:

There are over 3 million indicators in our Economic Database (EDB), under the Macro module. Wind's EDB provide detailed macro data of provincial, city and county level, with daily, weekly, monthly and yearly frequencies available. Data sources include National and Provincial Bureau of Statistics of China, China Customs, The People's Bank of China, Stock Exchanges, Chinese Ministries, listed companies, etc. There are fund-related indicators within the EDB as well.

