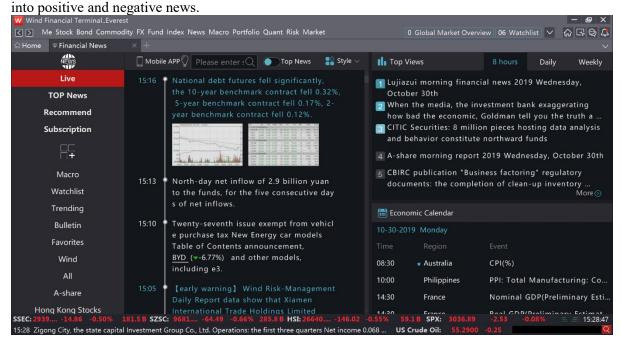
# **Key features of Wind Financial Terminal**

The Wind Financial Terminal provides investment professionals with the data and insights they need to understand China's complex capital markets and economy. The terminal integrates the most comprehensive and accurate market data, fundamental data, research, news, and analytics tools across all asset classes in China.

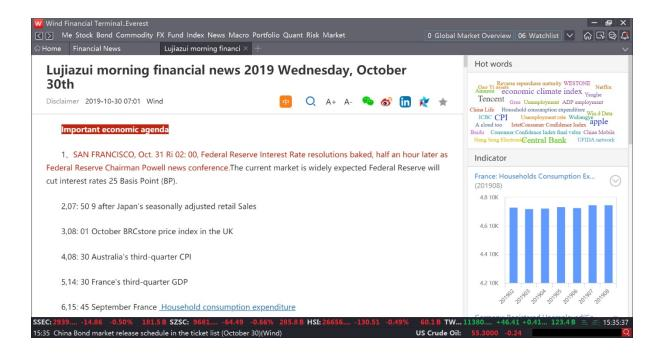
#### News:

Wind delivers the most updated and comprehensive financial news from more than 20,000 sources daily. The keywords search function can improve your work efficiency. You can customise the securities folder to help you monitor your own portfolio in a timely manner. All news is classified by sectors and markets such as stocks, bonds, futures and macro; besides that, we also classify them



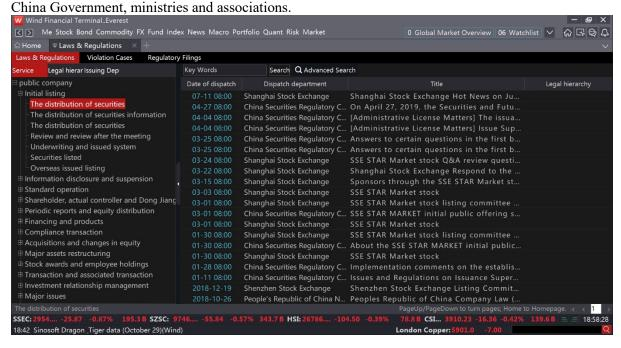
# Daily briefing:

Wind summarizes important events in mainland China and overseas, you can get all briefing news from wind Terminal and mobile app everyday.



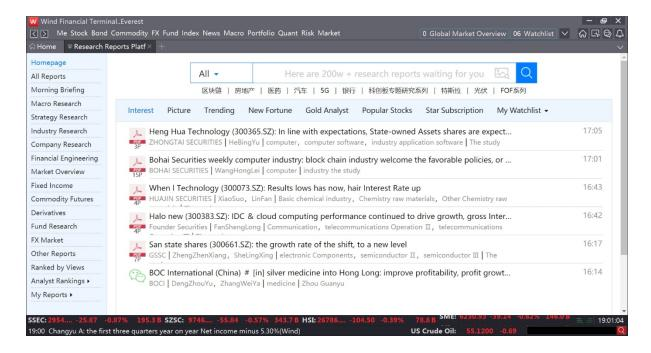
### **Government Regulations:**

Laws & Regulations database provides you with around 40 sources, including



## **Research Reports:**

We provide research reports from more than 450 mainland brokers and international investment banks. You can find relevant reports easily using the search and filter function.



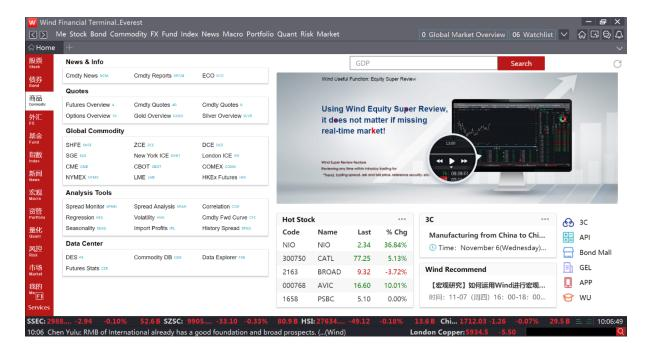
### Wind Economic Database: China Macro, China Sector and Global data:

You can find over 3 million indicators in our Economic Database.

All important data will be updated within 15 minutes after release. Wind Economic Databases provide detailed macro data of provincial, city and county level, frequencies could be daily, weekly, monthly and yearly. Data Sources includes National and Provincial Bureau of Statistics of China, China Customs, The People's Bank of China, Stock Exchanges, Chinese Ministries, Associations,

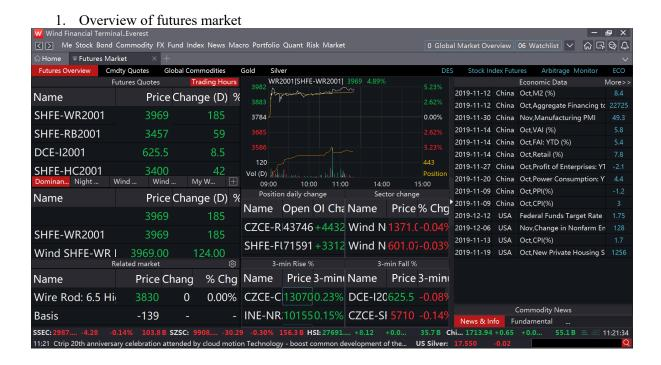
listed companies, etc. 0 Global Market Overview 06 Watchlist ∨ 🔓 🖫 🔘 🗘 nomic Database Econ Data Explorer China Macro Research 🔼 Load 🔣 Export 👼 Time Range 🔢 Template 🕝 🚮 Edit 🕝 🚡 Indicator - Mata - I Cloud Data EDB Macro Econ Group H 4 H Indicators My Template Wind Template Name ID Formula Start [ China Data Name Globa National Accou Industry ■ Price Indices ■ Foreign Trade and Investment ■ Investment in Fixed Assets (FAI) ● Domestic Trade [Row]: [Total No.]: [Selected No.]: [Template Name]: Banking and Money
 Interest Rate and Exchange Rate GDP: Q ■ Securities Market GDP: Current Prices: Primary Industry ■ Government Finance Frequency Quarterly ■ Employment and Wages Unit CNY 100 mn M5567877 **■** Economic Climate Survey ID ■ People's Living Conditi Time Period Jan-1992:Sep-2019 ■ Population and Natural Resources Update 2019/10/18 ■ Education, Science and Technology Jun-2016 Sep-2016 98 99 100 17,542.40 Public Administration 21,728.20 Dec-2016 101 Mar-2017 8.205.90 Jun-2017 Sep-2017 18,255.80 22 002 00 Key Words Search

## **Commodities:**



### **Futures Overview:**

This function consists of different sections including:



2. Commodity quotes

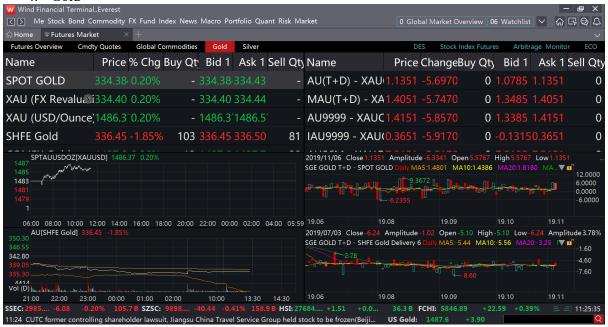
W Wind Financial TerminalEverest ☑ ☑ Me Stock Bond Commodity FX Fund Index News Macro Portfolio Quant Risk Market						- 日 X 0 Global Market Overview 06 Watchlist マ 点 民 Q 众			
⊕ Home Futures Market	× +	modities Gold	Cilore			DES SH	de badas Patrona	Aul-Sur-us- Ad	V 500
Futures Overview Cmdty Quot Sid Contract Title	Global Comr Most Rece	Curr Vol	Silver Bid	Ask	Buy Qty.		ock Index Futures olume (DCh	Arbitrage M	
CSI 300 INDEX	3994.04	3203800	-	-	-	-	5.51B	-8.77	-0.22%
CSI 300 FUTURES	3995.6	1	3995.6	3996.2	5	2	26.81K	-6.2	-0.15%
↓ CFFEX-IF1911	3995.6	1	3995.6	3996.2	5	2	26.81K	-6.2	-0.15%
↓ CFFEX-IF1912	3994.0	1	3994.4	3995.4	1	1	5.76K	-6.6	-0.16%
CFFEX-IF2003	3990.4	1	3990.0	3991.4	1	1	912	-5.0	-0.13%
CFFEX-IF2006	3981.2	1	3976.4	3978.0	2	1	155	-4.0	-0.10%
+ SSE 50 Index	3037.72	993400					1.61B	-2.26	-0.07%
SSE 50 FUTURES	3040.0	6	3039.6	3040.0	5	6	9.64K		-0.04%
CFFEX-IH1911	3040.0	6	3039.6	3040.0	5	6	9.64K		-0.04%
+ CFFEX-IH1912	3039.0	1	3038.6	3039.4	1	3	2.71K	-0.8	-0.03%
+ CFFEX-IH2003	3040.0	1	3037.6	3039.2	1	1	636	-0.4	-0.01%
Stock Index Futures TB Futures	Precious Metals N	lon-ferrous Metals	煤焦刚矿 Non	metallic building	materials Energ	y Chemical 谷物	Grease oil Soft	commodities	农副产品
Industry Classification   CFFEX   S	SHFE DCE ZCE	SGE   Night Tradir	ng Main Cor	nmodity New Yo	ork ICE London	ICE CME CBOT	NYMEX COME	X LME	
<b>SSEC: 29856.13</b> - <b>0.20%</b> 11:24 Xinjiang will open again in a	105.1 B SZSC: 98 autumn and winter					<sup>36.1 B</sup> N225: 2 IS Silver: 17.555		+0.05%	= = 11:24:22 Q

## 3. Global commodities

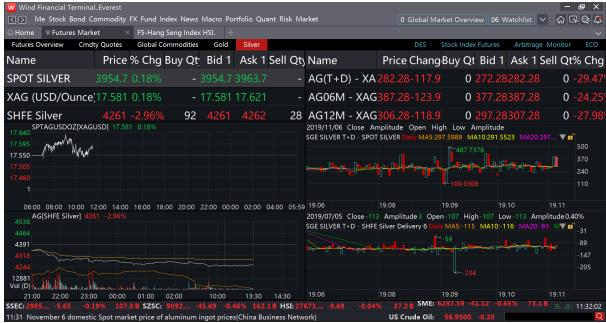
This function consists of data for futures in the Shanghai Futures Exchange, Zhengzhou Commodities Exchange, Dalian Commodity Exchange, Shanghai Gold Exchange, New York ICE, London ICE,

CME, COMEX, etc. 0 Global Market Overview 06 Watchlist 🗸 🎧 🖫 🔘 🗘 Futures Overview Cmdty Quotes Gold Arbitrage Monitor Precious Metals **Energy and Chemicals** Price Change (I% Chg (DYTD % Ch Time Name Name Price Change (I% Chg (DYTD % Ch Time NYMEX Crude (56.9600 **XAUUSD** 15.92% 11:24 24.34% 22:09 XAGUSD 13.65% 11:24 **INE Crude Oil** 20.84% 11:24 COMEX Gold 15 79% 22.09 ICE Brent Crude 15 68% 03·09 **LME** Copper 5940.0 0.0 0.00% 0.47% 03:09 **CBOT Soybean** 4.45% 21:09 **SHFE Copper** -2.09% 11:24 DCE SOYBEAN 7.81% 11:24 COMEX-HG 2.04% 22:09 DCE SOYBEAN 17.78% 11:24 PAIM OII 5384 SPTAUUSDOZ[XAUUSD] 1486.3 IMF-7S 2 24% 03·07 DCF PALM OII 20 12% 11.24 <u>-11.38%</u> 11:24 Wind CZCE-ME Wind CZCE-LR 0.00 0.00% 3.78% 08:55 Wind DCE-L Ind 7251.93 -15.47% 11:24 Wind Cmty Major Industr ng 11:24:56 Mumbai 08:54:56 Frankfurt 04:24:56 London 03:24:56 New York 22:24:56 Chicago 21:24:56 Local time. Some with latency Market Clo IXIC: 8434.68 4 B HSI: SZSC: 11:24:56

#### 4. Gold

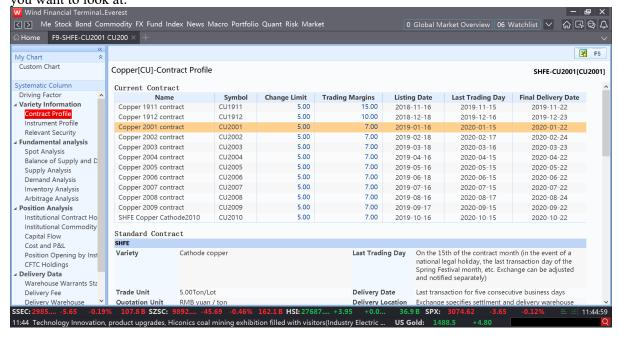


### 5. Silver



# **Futures fundamental data (DES):**

Wind database covers descriptions and data on a variety of futures. We provide variety information, fundamental analysis, position analysis, delivery data and news and research reports on the futures you want to look at.

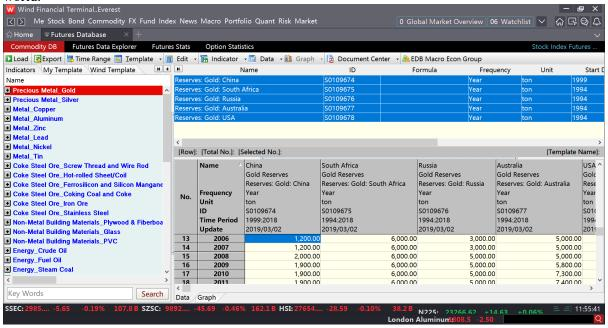


## **Futures Database:**

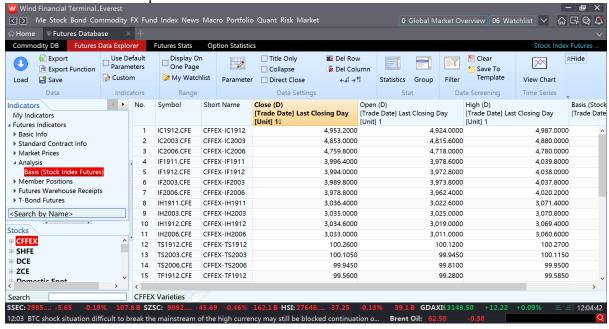
This function consists of statistics and data of the futures securities. It is separated into Commodity Database, Futures Data Explorer Futures Statistics and Option Statistics.

## 1. Commodity Database

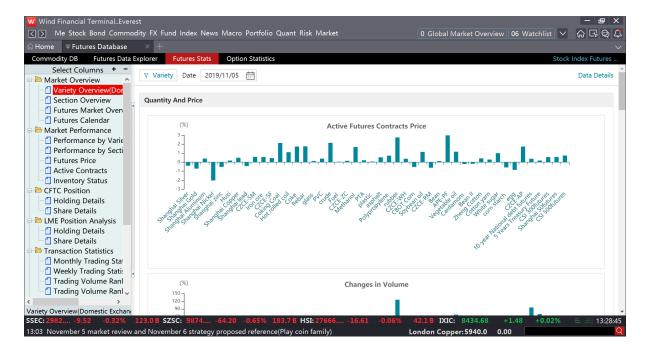
The commodities are grouped into upstream, midstream and downstream, with data from all over the world.

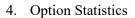


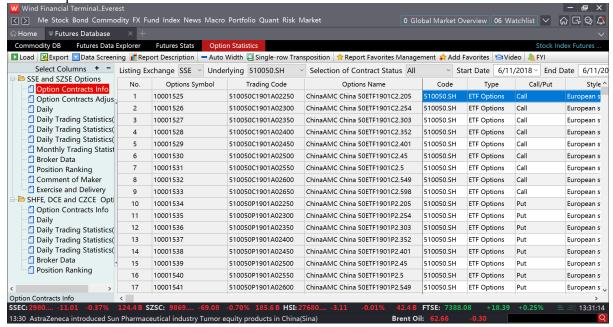
2. Futures Data Explorer



## 3. Futures Statistics

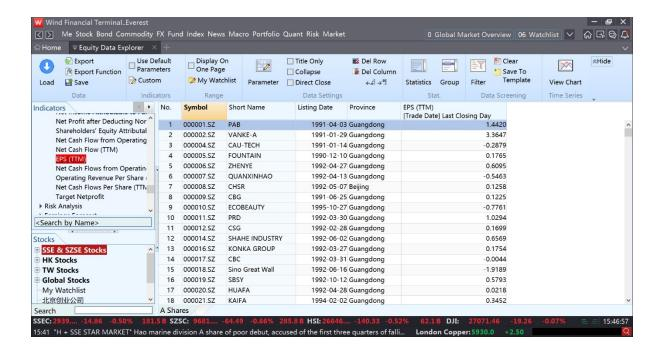






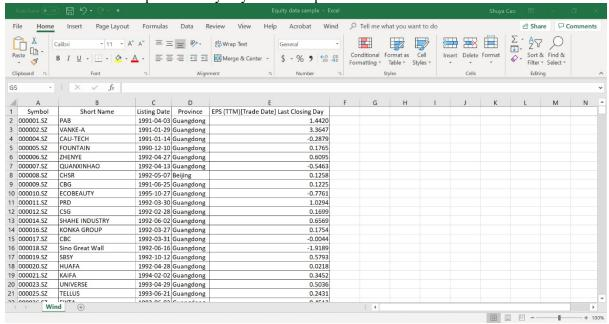
# **Equity data explorer:**

This function allows user to efficiently extract specific data from a chosen range of stocks. The data loaded can be filtered according to your criteria and graphs will be generated for visualisation. All graphs and data can be exported into Excel.



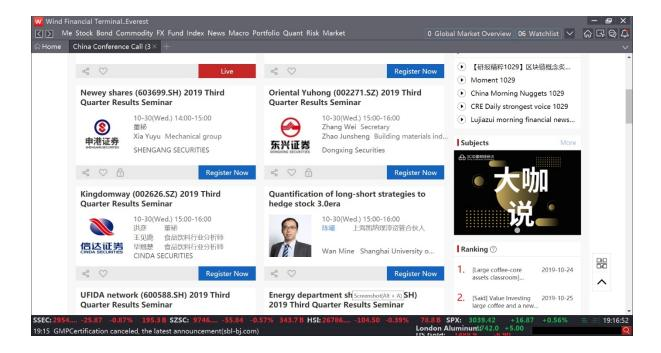
### Excel add-in:

The Excel add-in function allows all data including Economic data to be downloaded and updated easily in your Excel spreadsheets.



## China conference call:

Wind has a mature China conference connect platform, which can connect you to China experts, they share their knowledge and experience everyday, you can join the meetings via Wind Terminal free of charge.



Besides equities, Wind Financial Terminal provides comprehensive data coverage on on-shore fixed income market, bonds, commodities, mutual and hedge fund data, PE/VC, and 40 million non-listed companies information.