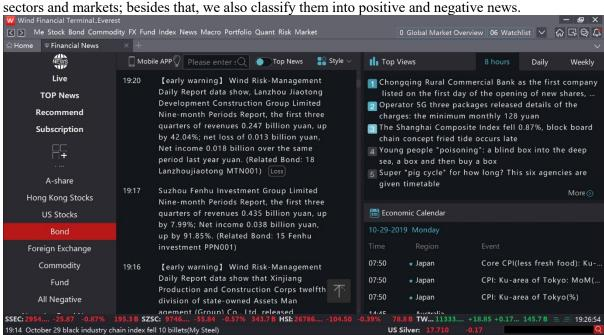
Wind Financial Terminal - Key Features

The Wind Financial Terminal provides investment professionals with the data and insights they need to understand China's complex capital markets and economy. The terminal integrates the most comprehensive and accurate market data, fundamental data, research, news, and analytics tools across all asset classes in China.

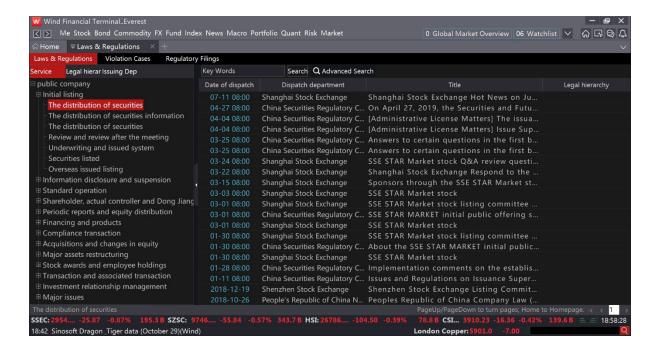
News:

Wind delivers the most updated and comprehensive financial news from more than 20,000 sources daily. The keywords search function can improve your work efficiency. You can customise the securities folder to help you monitor your own portfolio in a timely manner. All news is classified by



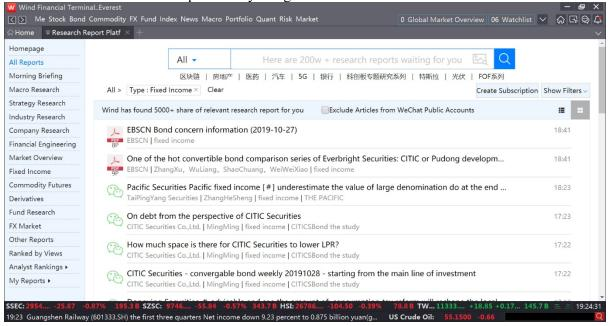
Government Regulations:

Laws & Regulations database provides you with around 40 sources, including China Government, ministries and associations.



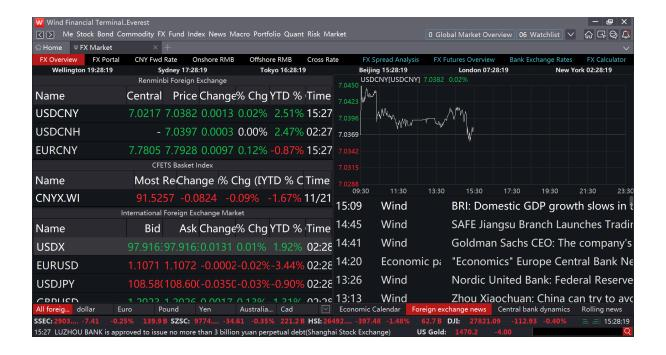
Research Reports (bonds):

We provide research reports from more than 450 mainland brokers and international investment banks. You can find relevant reports easily using the search and filter function.



FX Overview:

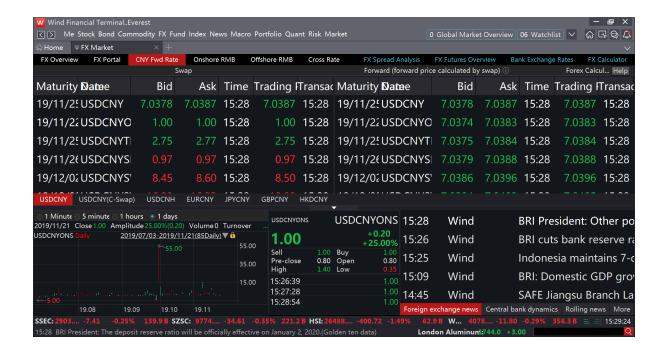
This screen provides an overview of the foreign exchange price movements as well as the different time zones.



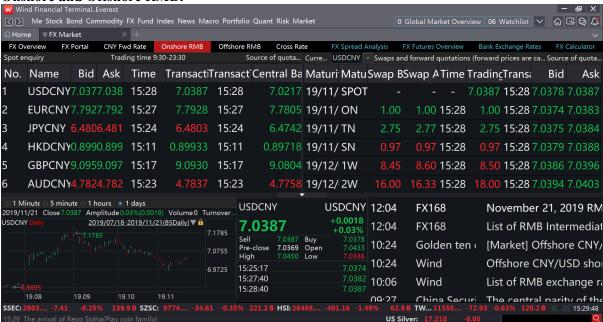
FX Portal:



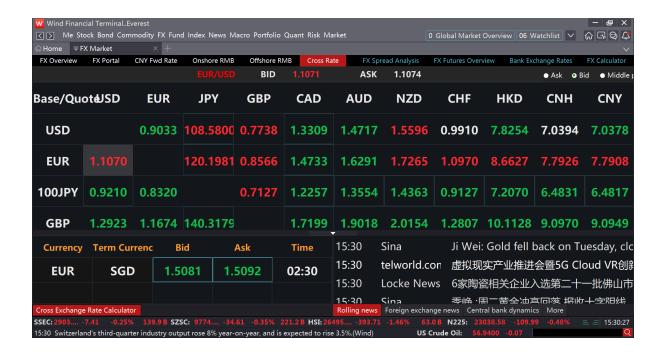
CNY Forward Rate:



Onshore and Offshore RMB:



Cross Rate:



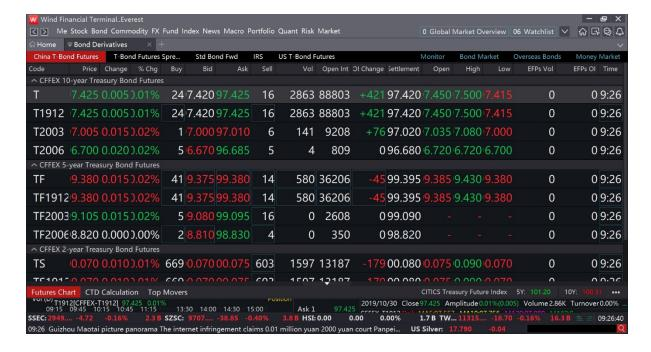
Broker bond:

Wind Financial Terminal provides broker bond, CFETS bond, exchange bond and T-bond benchmark quotes for you to find the bonds that you require efficiently.



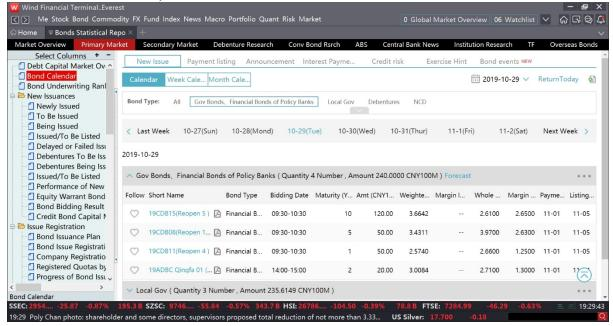
T-bond futures:

We also provide real-time tracking for data on bond futures.



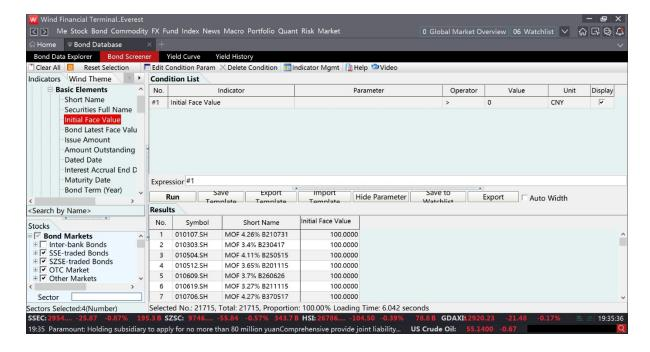
Bond statistical reports:

Wind provide bond statistical reports with market overview, primary market, secondary markets, convertible bond research, etc.



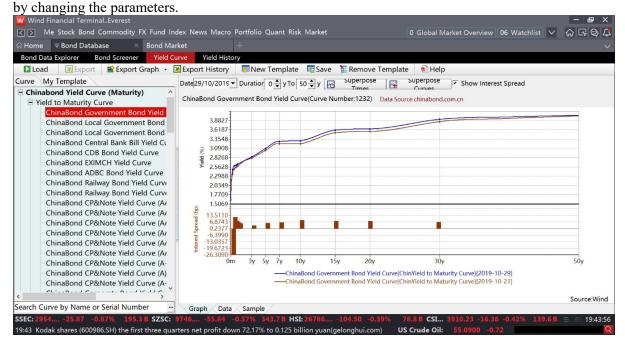
Bond screener:

You can customise your own selection of bonds and data of those bonds by adding in the conditions that you need.



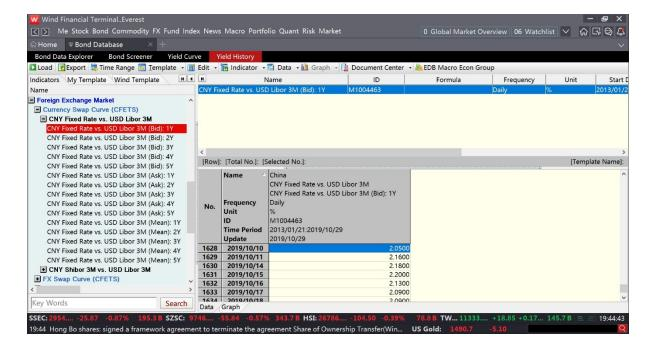
Yield curve:

The bond database also provides data on yield curves, you can customise your search by changing the date, duration, and the sector that the bond is in. You can also create your own template of yield curve



Yield history:

This part provides data on historical values of the yield. We provide data in the FX market, IRS curve, deposit and loan interest rates and other rates. The data loaded can be generated into graphs for you to export into Excel.

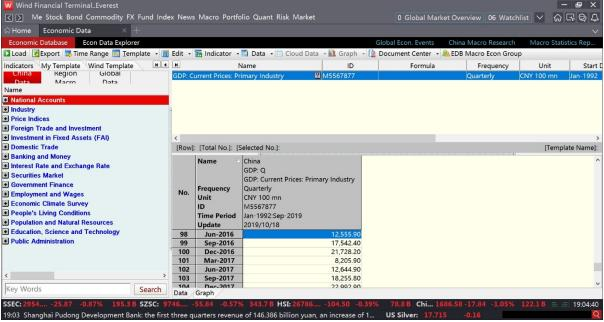


Wind Economic Database: China Macro, China Sector and Global data:

You can find over 3 million indicators in Economic Databases;

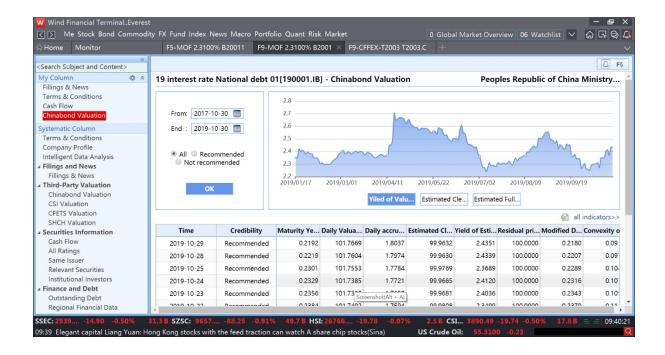
all important data will be updated within 15 minutes after release. Wind Economic Databases provide detailed macro data of provincial, city and county level, frequencies could be daily, weekly, monthly and yearly. Data Sources includes National and Provincial Bureau of Statistics of China, China Customs, The People's Bank of China, Stock Exchanges, Chinese Ministries,

Associations, listed companies, etc.



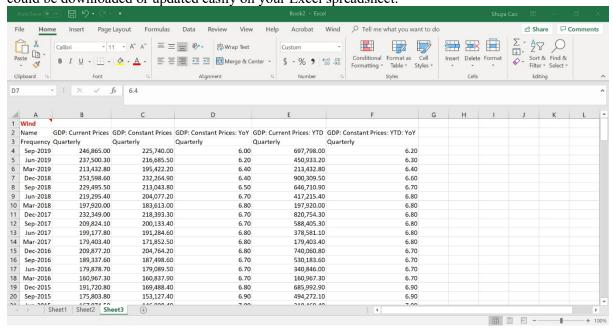
Bond fundamental data:

Wind Financial Terminal provides comprehensive information about individual bonds such as fillings and news, terms and conditions of the bond, securities information, finance and debt, third-party valuation, etc.



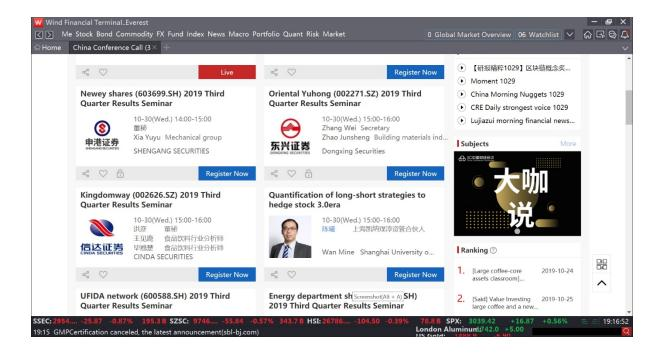
Excel add-in:

Wind provide Excel add-in function, all data including Economic data could be downloaded or updated easily on your Excel spreadsheet.



China conference call:

Wind has a mature China conference connect platform, which can connect you to China experts, they share their knowledge and experience everyday, you can join the meetings via Wind Terminal free of charge.



Besides bonds, Wind has comprehensive data coverage on on-shore Fixed Income market, Equities, Commodities, Mutual and Hedge fund data, PE/VC, and 40 million non-listed companies' information.